

Presentation #4.G.

# CALIFORNIA POPULATION DEMOGRAPHIC INFORMATION

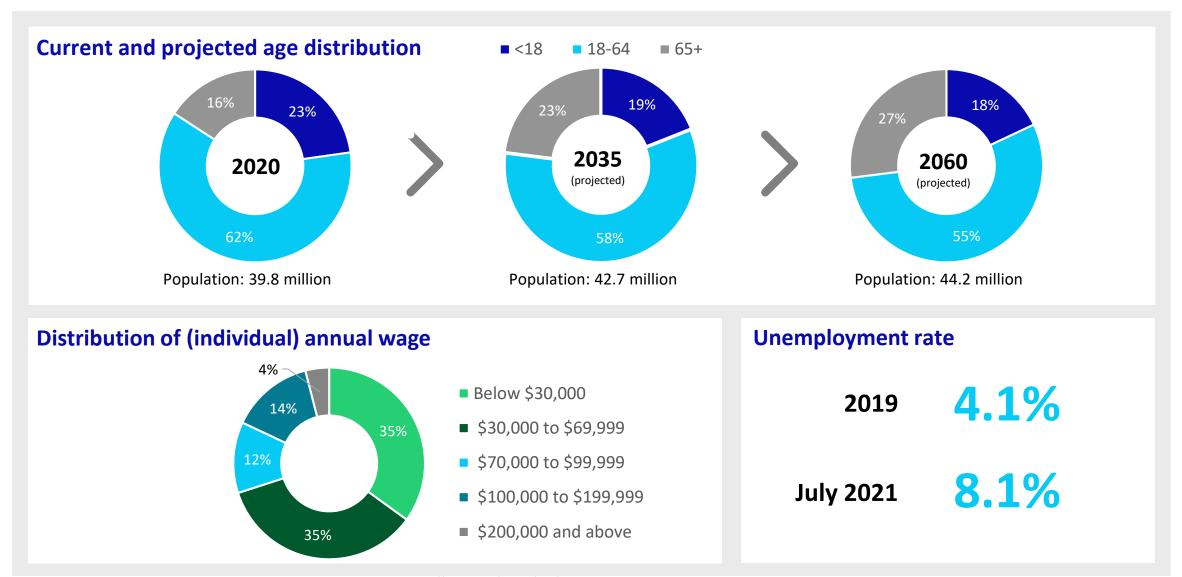
#### **QUALIFICATIONS, ASSUMPTIONS AND LIMITING CONDITIONS**

Oliver Wyman was commissioned by the California Department of Insurance (CDI) to provide support associated with assessing the feasibility of developing and implementing a culturally competent statewide insurance program for long-term care services and supports. The primary audience for this report includes stakeholders from the California Department of Insurance, members of the Long-Term Care Insurance Task Force, and members of the general public within the state of California.

Oliver Wyman shall not have any liability to any third party in respect of this report or any actions taken or decisions made as a consequence of the results, advice or recommendations set forth herein.

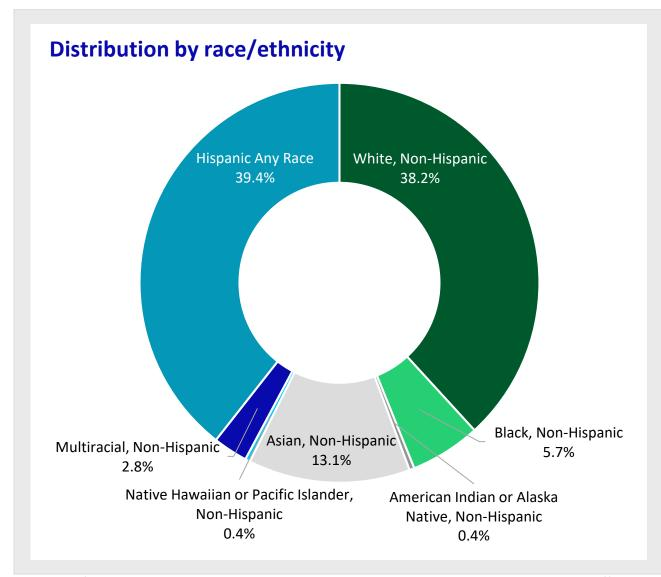
The opinions expressed herein are valid only for the purpose stated herein and as of the date hereof. Information furnished by others, upon which all or portions of this report are based, is believed to be reliable but has not been verified. No warranty is given as to the accuracy of such information. Public information and industry and statistical data are from sources Oliver Wyman deems to be reliable; however, Oliver Wyman makes no representation as to the accuracy or completeness of such information and has accepted the information without further verification. No responsibility is taken for changes in market conditions or laws or regulations and no obligation is assumed to revise this report to reflect changes, events or conditions, which occur subsequent to the date hereof.

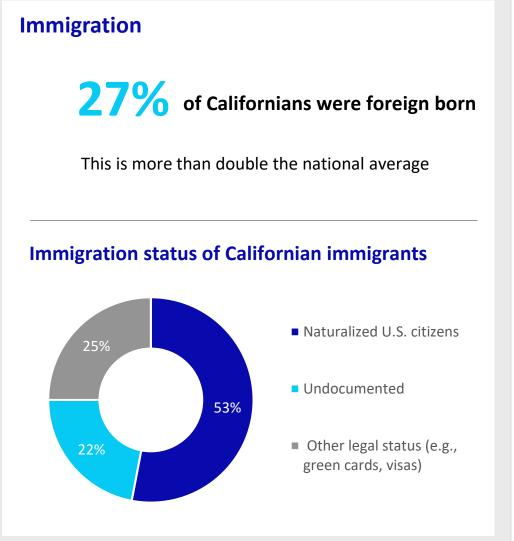
### **CALIFORNIA POPULATION DEMOGRAPHICS (1 OF 3)**



Sources: Age (California Department of Finance); income distribution as of 2019 (https://datausa.io/profile/geo/california#economy); unemployment rate (Bureau of Labor Statistics)

## CALIFORNIA POPULATION DEMOGRAPHICS (2 OF 3)





Sources: Race/ethnicity distribution as of 2020 (California Department of Finance); immigration figures as of 2019 (https://www.ppic.org/publication/immigrants-in-california/)

## CALIFORNIA POPULATION DEMOGRAPHICS (3 OF 3)

#### **Disability demographics**

**10.6%** of Californians have a disability

**36.0%** of Californians age 65 and older have a disability

#### Percentage of population disabled by region



#### **Common eligibility criteria for LTSS programs**



**11%** 

of adults in California have a cognitive disability

This is defined as serious difficulty concentrating, remembering, or making decisions



4%

of adults in California have a self-care disability

This is defined as serious difficulty dressing or bathing



11%

of adults in California have a mobility disability

This is defined as serious difficulty walking or climbing stairs

## OliverWyman