REPORT OF EXAMINATION
OF THE
FIRE INSURANCE EXCHANGE
AS OF
DECEMBER 31, 2017

Insurance Commissioner

FILED 6-28-19

# **TABLE OF CONTENTS**

	<u>PAGE</u>
SCOPE OF EXAMINATION	1
EXCHANGE HISTORY: Surplus Notes and Contribution Certificates Surplus Loan Note Facility	5
MANAGEMENT AND CONTROL:  Audit Committee  Management Agreements  Agreements with Non-Affiliates  Related Party Transactions	16 17 19
TERRITORY AND PLAN OF OPERATION	22
LOSS EXPERIENCE	23
REINSURANCE: Intercompany Reinsurance and Pooling Agreement	25 26 26
ACCOUNTS AND RECORDS	34
FINANCIAL STATEMENTS:  Statement of Financial Condition as of December 31, 2017  Underwriting and Investment Exhibit for the Year Ended December 31, 2017  Reconciliation of Surplus as Regards Policyholders from December 31, 2013 through December 31, 2017	36 37
COMMENTS ON FINANCIAL STATEMENT ITEMS:  Losses and Loss Adjustment Expenses  Net Deferred Tax Liability	39
SUBSEQUENT EVENTS  Contribution of 21st Century Subsidiaries to Mid-Century Insurance Company .  Catastrophe Losses in 2018	39
SUMMARY OF COMMENTS AND RECOMMENDATIONS:	41
ACKNOWI EDGMENT	42

Honorable Ricardo Lara Insurance Commissioner California Department of Insurance Sacramento, California

Dear Commissioner:

Pursuant to your instructions, an examination was made of the

#### FIRE INSURANCE EXCHANGE

(hereinafter also referred to as the Exchange) at its former administrative office located at 4680 Wilshire Boulevard, Los Angeles, California 91010. The Exchange's current statutory home office and main administrative office is located at 6301 Owensmouth Avenue, Woodland Hills, California 91367.

#### SCOPE OF EXAMINATION

We have performed our multi-state examination of the Exchange. The previous examination of the Exchange was made as of December 31, 2013. This examination covers the period from January 1, 2014 through December 31, 2017.

The examination was conducted in accordance with the National Association of Insurance Commissioners *Financial Condition Examiners Handbook (Handbook)*. The Handbook requires the planning and performance of the examination to evaluate the Exchange's financial condition, assess corporate governance, identify current and prospective risks, and evaluate system controls and procedures used to mitigate those risks. An examination also includes identifying and evaluating significant risks that could cause an insurer's surplus to be materially misstated, both currently and prospectively.

All accounts and activities of the Exchange were considered in accordance with the risk-focused examination process. This may include assessing significant estimates made by management and evaluating management's compliance with Statutory Accounting Principles. The examination does not attest to the fair presentation of the financial statements included herein. If, during the course of the examination, an adjustment is identified, the impact of such adjustment will be documented separately following the Exchange's financial statements.

This examination report includes findings of fact and general information about the Exchange and its financial condition. There might be other items identified during the examination that, due to their nature (e.g., subjective conclusions, proprietary information, etc.), were not included within the examination report, but separately communicated to other regulators and/or the Exchange.

This examination was a coordinated examination with California as the lead state of the Farmers Insurance Exchange subgroup of the Farmers Insurance Group. The states of Illinois and Washington participated on the examination, and it was conducted concurrently with the examinations of the following insurance entities in the holding company group:

Group/Company	NAIC CoCode	Domiciled State
FARMERS INSURANCE EXCHANGE GROUP		
Formore Incorpora Company of Arizona	04500	ΑZ
Farmers Insurance Company of Arizona	21598	CA
Farmers Insurance Exchange	21652	• .
Truck Insurance Exchange	21709	CA
Fire Insurance Exchange (the Exchange)	21660	CA
Civic Property and Casualty Company	10315	CA
Neighborhood Spirit Property and Casualty Company	10317	CA
Exact Property and Casualty Company	10318	CA
Mid-Century Insurance Company	21687	CA
Farmers Insurance Company of Idaho	21601	ID
Farmers New Century Insurance Company	10806	IL
Illinois Farmers Insurance Company	21679	IL
Farmers Insurance Company Inc.	21628	KS
Farmers Insurance of Columbus, Inc.	36889	ОН
Farmers Insurance Company of Oregon	21636	OR
Texas Farmers Insurance Company	21695	TX
Farmers Texas County Mutual Insurance Company	24392	TX
Mid Century Insurance Company of Texas	28673	TX
Farmers Insurance Company of Washington	21644	WA

Group/Company	NAIC CoCode	Domiciled State
COAST NATIONAL/BRISTOL WEST GROUP		
Coast National Insurance Company	25089	CA
Security National Insurance Company	33120	FL
Bristol West Preferred Insurance Company	12774	MI
Bristol West Casualty Insurance Company	11034	ОН
Bristol West Insurance Company	19658	OH
· <i>*</i>		

Group/Company	NAIC CoCode	Domiciled State
FOREMOST GROUP		
Foremost Insurance Company Grand Rapids, Michigan	11185	MI
Foremost Property and Casualty Insurance Company	11800	MI
Foremost Signature Insurance Company	41513	MI
Farmers Specialty Insurance Company	43699	MI
Foremost County Mutual Insurance Company	29254	TX
Foremost Lloyds of Texas	41688	TX

Group/Company	NAIC CoCode	Domiciled State
21ST CENTURY INSURANCE GROUP		
21st Century Casualty Company	36404	CA
21st Century Insurance Company	12963	CA
21st Century Superior Insurance Company	43761	CA
21st Century Pacific Insurance Company	23795	CO
21st Century Assurance Company	44245	DE
American Pacific Insurance Company, Inc.	10805	HI
Farmers Insurance Hawaii, Inc.	28487	HI
21st Century Advantage Insurance Company	25232	MN
21st Century Auto Insurance Company of New Jersey	10184	NJ
21st Century Pinnacle Insurance Company	10710	NJ
21st Century National Insurance Company (a)	36587	NY
21st Century North America Insurance Company	32220	NY
21st Century Centennial Insurance Company	34789	PA
21st Century Indemnity Insurance Company	43974	PA
21st Century Preferred Insurance Company	22225	PA
21st Century Premier Insurance Company	20796	PA
21st Century Security Insurance Company (b)	23833	PA
21st Century Insurance Company of the Southwest	10245	TX

<sup>(</sup>a) 21st Century National Insurance Company was sold to Plymouth Rock Assurance Corporation (Plymouth), effective April 1, 2018.

<sup>(</sup>b) 21st Century Security Insurance Company (Security) was sold to Plymouth, which assigned its right to acquire Security to High Point Preferred Insurance Company, effective August 1, 2018.

Group/Company	NAIC CoCode	Domiciled State
ZURICH GROUP		
Farmers Reinsurance Company	10873	CA

With the exception of the Farmers Reinsurance Company, which is part of the Zurich Group, all the above companies are part of the Farmers Insurance Group of companies. Although owned by Farmers Group, Inc. (FGI), the attorney-in-fact for the Farmers Insurance Group, the Farmers Reinsurance Company operates as one of the Farmers property and casualty companies.

#### **EXCHANGE HISTORY**

The Exchange was organized in the state of California on November 10, 1942 and commenced business on November 20, 1942. The Exchange, Farmers Insurance Exchange and Truck Insurance Exchange (the Farmers Exchanges), along with their subsidiaries, comprise the Farmers Insurance Group.

#### Surplus Notes and Contribution Certificates

A significant portion of the Exchange's reported surplus as regards policyholders at the examination date was comprised of surplus notes, issued to non-affiliates, and contribution certificates, issued to affiliates. The following schedule depicts the specific issuances, interest rates, par values, maturity dates, and carrying values outstanding at December 31, 2017:

<u>Ref. #</u>	Date Issued	Interest Rate	Par Value		<u>Ca</u>	rrying Value	Maturity Date
1)	12/22/58	4.00%	\$	1,130,050	\$	1,130,050	Conditional
2)	12/27/62	4.00%		200,000		200,000	Conditional
3)	12/19/63	4.50%		250,000		250,000	Conditional
4)	12/04/64	4.50%		250,000		250,000	Conditional
5)	12/27/66	6.00%		500,000		500,000	Conditional
6)	12/29/67	6.00%		500,000		500,000	Conditional
7)	12/31/69	8.50%		500,000		500,000	Conditional
8)	06/30/84	Variable	;	20,000,000		20,000,000	Conditional
9)	07/10/98	7.05%	;	53,846,154		40,380,154	07/15/28
10)	07/10/98	7.20%		16,153,846		14,911,846	07/15/48
11)	12/31/11	6.00%		80,000,000		80,000,000	12/31/21
12)	11/03/13	6.15%		1,000,000		1,000,000	11/01/53
13)	10/07/14	5.45%		1,000,000		1,000,000	10/15/54
	Totals		\$ 1	75,330,050	\$ 1	60,622,050	

The notes and certificates listed above have restrictions, which require the approval of the California Department of Insurance (CDI) before principal is repaid. Notes identified as items #9 through #13 also require approval before payment of any interest. Interest can be paid out of earned (unassigned) surplus only. There were no unapproved principal and/or interest payments made during the examination period.

#1) through #8) are certificates of contribution issued to Fire Underwriters Association (FUA), the Exchange's Attorney-In-Fact.

#9) and #10) are trust surplus notes issued to qualified institutional buyers in the open market and are administered by The Bank of New York Mellon Trust Company, NA (BNY).

#11) is a certificate of contribution issued to Farmers Insurance Exchange. The CDI issued a securities permit on December 30, 2011.

#12) represents surplus notes issued to qualified institutional buyers in the open market and are administered by BNY. The CDI issued a securities permit on October 23, 2013.

The following new surplus note was issued during the examination period:

#13) represents surplus notes issued to qualified institutional buyers in the open market and are administered by BNY. The CDI issued a securities permit on October 7, 2014.

The payments of interest (#9 through #13) and repayments of principal occurring during this examination period were made with the approval of the CDI. From January 1, 2014 through December 31, 2017, the Farmers Exchanges paid a total of \$605.7 million in interest expenses to the surplus note holders, of which the Exchange paid \$39.2 million. In 2018, the Exchange paid interest totaling \$10.1 million.

# Surplus Loan Note Facility

The Farmers Exchanges acquired the right to issue \$500 million in securities to provide additional regulatory capital to cover catastrophic losses in the years 2012 to 2015. A Surplus Loan Note Facility (Facility) was established by a Credit Agreement among the Farmers Exchanges and a consortium of financial institutions

(lenders). A securities permit authorizing this Facility was approved by the CDI on April 26, 2012.

In January 2015 the CDI approved a renewal of the \$500 million Facility, which offers broader coverage than the prior Facility, including the ability to issue 5-year surplus notes at any time during a three-year period in the event of a specified major catastrophe loss at a pre-agreed price (see also the "REINSURANCE" section in this examination report).

The Exchange has not borrowed against the current or prior lines of credit on this Facility. Fees paid by the Farmers Exchanges for the right to access this Facility were \$4.3 million and \$4.4 million in 2017 and 2016, respectively.

#### MANAGEMENT AND CONTROL

The Exchange, a reciprocal insurer organized under California Insurance Code (CIC) Section 1300 et. seq. is provided certain non-claims services by its Attorney-In-Fact, Farmers Group, Inc. (FGI), dba Farmers Underwriters Association (FUA). FGI is a U.S. subsidiary of Zurich Insurance Group Ltd. (ZIG), a Swiss holding company. ZIG was formerly known as Zurich Financial Services until it changed its name in 2012.

FGI is held in three discrete classes of Common Stock as follows:

- Class A shares, representing 86.625% of the voting rights, are held by Zurich Insurance Company (ZIC). ZIC is a wholly owned subsidiary of ZIG.
- Class B shares, representing 10% of the voting rights, are held by ZIG.
- Class C shares were issued in 2001 in six subclasses, C-1 through C-6. Initially issued to certain RegCaPS Partnerships, these shares were subsequently repurchased within the ZIG as follows:
  - Class C-1 and C-3 shares were re-acquired by ZIC, representing 1.275% of the voting rights.

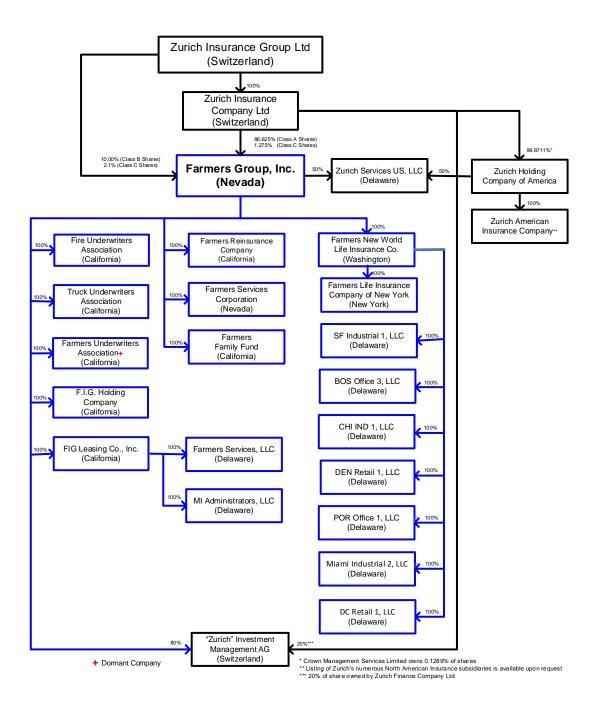
• Class C-2, C-4, C-5 and C-6 shares were re-acquired by Zurich Group Holding, which subsequently merged into Zurich Financial Services (which, as noted above was renamed as Zurich Insurance Group Ltd.).

Thus, during the examination period, 12.1% of the voting rights were held directly by ZIG, and the remaining 87.9% of the voting rights were held by ZIC and thus indirectly controlled by ZIG.

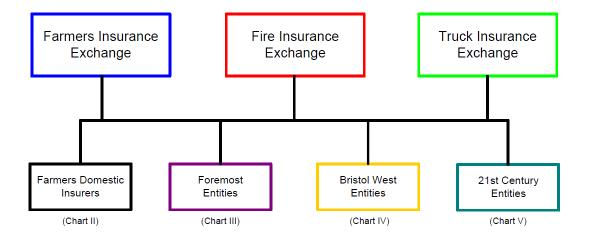
With the approval of the California Department of Insurance (CDI) in December 2013, a unique National Association of Insurance Commissioners (NAIC) Group Code has been assigned to the Farmers Group of companies (previously part of the Zurich NAIC Group Code 0212 and now included in the Farmers Group Code 0069). As such ZIC, is no longer named as an Ultimate Controlling Party for the Farmers Group of companies. However, disclosure continues to be provided in the Holding Company Annual Registration Statements regarding the relationship with ZIG and transactions involving entities with the ZIC NAIC Group Code 0212.

The following abridged organizational charts show the relationships of FUA, FGI to its ultimate parent ZIG, and of the Farmers Exchanges to their subsidiaries and affiliates as of December 31, 2017:

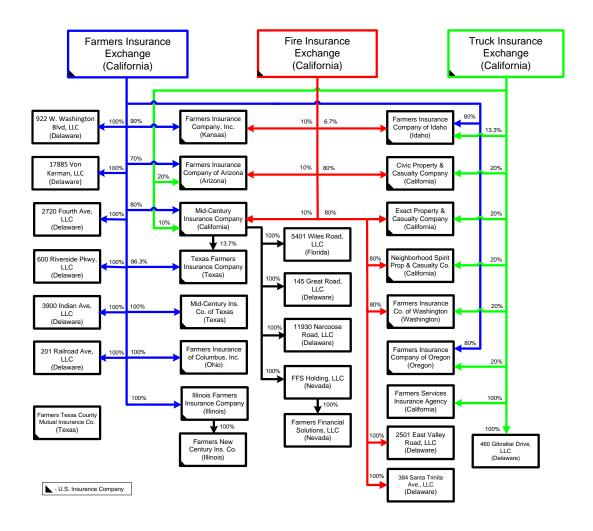
# **ZURICH ORGANIZATION** (NAIC GROUP CODE 0212)



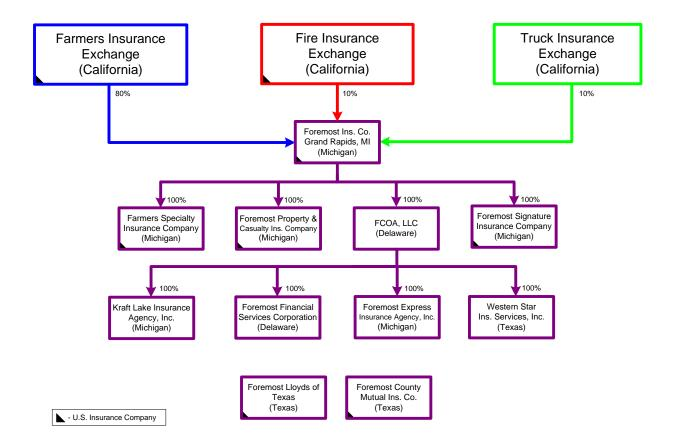
# FARMERS EXCHANGES ORGANIZATION (NAIC GROUP CODE 0069)



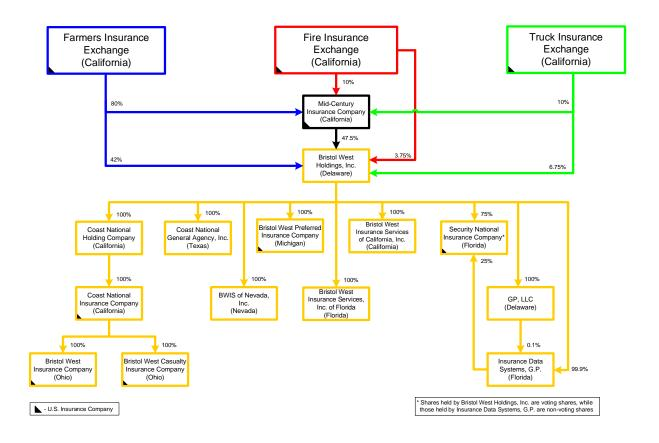
#### **CHART II: EXCHANGES/FARMERS ENTITIES ORGANIZATION**



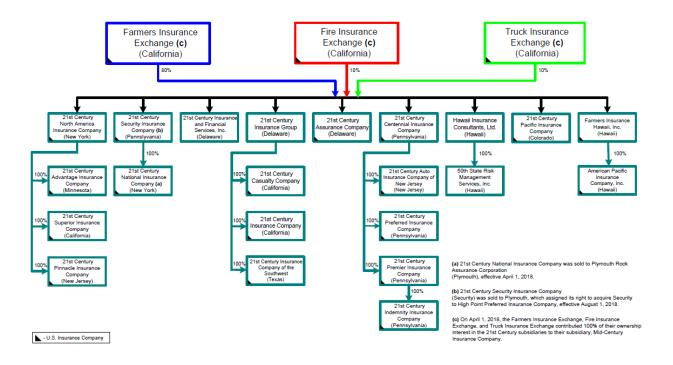
#### **CHART III: EXCHANGES/FOREMOST ORGANIZATION**



#### **CHART IV: EXCHANGES/BRISTOL WEST ORGANIZATION**



## **CHART V: EXCHANGES/21ST CENTURY ORGANIZATION**



Management of the Exchange is vested in a board of governors elected annually, composed of not less than five nor more than twelve members. A listing of the members of the board and principal officers serving on December 31, 2017 follows:

#### **Board of Governors**

Name and Location Principal Business Affiliation

Kenneth W. Bentley Retired

Los Angeles, Califórnia

Alan R. Gildemeister President
Batavia, Illinois International Technologies, Inc.

Guy M. Hanson Director

Missoula, Montana Timber Products Manufacturers Assoc.

Gail N. Jackson Physician Playa del Rey, California

\_ .....

Fredrick H. Kruse Retired Fort Myers, Florida

Dennis J. Lorch Retired

Advance, Missouri

Dale A Marlin Retired Naples, Florida

Gerald A. McElroy Board Member
La Quinta, California Real Benefits Group

Donald E. Rodriguez Executive Director Long Beach, California Boys and Girls Club

Stanley R. Smith (a) Retired Oxnard, California

John T. Wuo President, Real Estate Agency Arcadia, California

(a) Deceased. Marla B. Bleavins appointed March 18, 2019

#### Principal Officers of the Exchange

Title Name

Ronald G. Myhan (a) Chief Financial Officer

> and Treasurer Chief Claims Officer

Keith G. Daly (b) Robert P. Howard (c) Claims Executive,

Head of Claims Shared Services

Timothy P. Felks Claims Executive,

**Head of Property Claims** 

(a) Replaced by Thomas S. Noh, effective June 1, 2019

(b) Replaced by Robert P. Howard, effective June 11, 2018

(c) Replaced by Frank A. Carni, effective June 11, 2018

#### Principal Officers of the Attorney-In-Fact of the Exchange

<u>Name</u> <u>Title</u>

Roy E. Smith (a) President Doren E. Hohl Secretary

(a) Replaced by Keith G. Daly, effective June 11, 2018

#### **Audit Committee**

In 2009, the Farmers Exchanges jointly formed the Exchange Audit Committee. This Committee conforms to the Model Audit Rule and acts as the Audit Committee for the three Exchanges and their subsidiaries. As of December 31, 2017, the seven members serving on the Exchange Audit Committee are as follows:

Name	Exchange	Independent Status
Guy Hanson, Chair	Fire Insurance Exchange Truck Insurance Exchange	Independent
Donald Jue	Farmers Insurance Exchange	Independent
Frederick Kruse	Farmers Insurance Exchange Fire Insurance Exchange	Independent
Dennis Lorch	Farmers Insurance Exchange Fire Insurance Exchange Truck Insurance Exchange	Independent
Dale A. Marlin	Fire Insurance Exchange	Independent
Gary Martin	Farmers Insurance Exchange Truck Insurance Exchange	Independent
Stanley Smith	Farmers Insurance Exchange Fire Insurance Exchange	Independent

#### Management Agreements

Attorney-In-Fact Arrangement: Farmers Group, Inc. (FGI), as the Attorney-In-Fact (AIF) of the Farmers Insurance Exchange (FIE), provides operating services, including staffing and occupancy to FIE, the Exchange and Truck Insurance Exchange (Truck). The operating services do not include claims adjustment services, nor do they include the payment of claims, commissions, and the payment of premium and income taxes, all of which are the responsibility of FIE, the Exchange, and Truck. These operating services are provided to FIE, the Exchange, and Truck by FGI pursuant to Subscription Agreements (Agreements) entered into between FGI and each of the Exchange's individual policyholders. There is no specific management services agreement required between FIE, the Exchange, Truck, and FGI for these services provided.

The compensation to the AIF for these services is derived through membership fees and subscription fees under the terms of these Agreements. In accordance with the Agreements, compensation to the AIF is to be calculated based on a percentage of the insurance premium deposited by the policyholder. The Agreements specify that 25% of the insurance premiums deposited can be charged for policies issued by the Exchange. Although the Agreements specify 25% of premiums deposited, a review of the actual calculation disclosed that (1) instead of premiums deposited, all direct and reinsurance assumed premiums earned by the Exchange is used and (2) the rate used to calculate the compensation has been historically less than 25%. For the period of this examination, the rate charged was 14.34%, 14.11%, 14.06%, and 13.99% for 2014, 2015, 2016, and 2017, respectively.

FIE charges a portion of the compensation it pays FGI to its subsidiaries based on each company's percentage participation in the Intercompany Reinsurance and Pooling Agreement.

For 2014, 2015, 2016, and 2017, the pooled share of the compensation paid by FIE to FGI for its services was as follows (including membership, installment, and policy fees):

	Compensation Paid to Farmers Group, Inc. (for Exchange Issued Policies)				
<u>Company</u>		<u>2017</u>	<u>2016</u>	<u>2015</u>	<u>2014</u>
Farmers Insurance Exchange	\$	1,431,844,943	\$ 1,414,798,318	\$ 1,371,514,957	\$ 1,370,276,762
Truck Insurance Exchange		214,430,885	211,878,009	205,395,960	205,210,530
Fire Insurance Exchange		207,513,760	205,043,235	198,770,284	198,590,835
Mid-Century Insurance Company		442,696,021	437,425,567	424,043,272	423,660,448
Civic Property and Casualty Company		27,668,501	27,339,098	26,502,704	26,478,778
Exact Property and Casualty Company		27,668,501	27,339,098	26,502,704	26,478,778
Neighborhood Spirit Property and Casualty Company		27,668,501	27,339,098	26,502,704	26,478,778
Subtotals	\$	2,379,491,112	\$ 2,351,162,423	\$ 2,279,232,585	\$ 2,277,174,909
All Other Subsidiaries		387,359,018	382,747,371	371,037,863	370,702,891
Totals - Compensation Paid	\$	2,766,850,130	\$ 2,733,909,794	\$ 2,650,270,448	\$ 2,647,877,800
Totals - Membership, Installment, and Policy Fees Paid	\$	94,726,319	\$ 104,002,073	\$ 104,490,270	\$ 101,774,982

As previously noted, the above amounts paid to FGI by FIE and its subsidiaries do not include the cost of claims adjustment services, nor do they include the payment of claims, commissions, and the payment of premium and income taxes, all of which are the responsibility of FIE and its subsidiaries.

Tax Sharing Agreement: The Exchange is the lead party to a Tax Sharing Agreement, effective January 1, 2015, with affiliated insurers Civic Property and Casualty Company (Civic), Exact Property and Casualty Company (Exact), Neighborhood Spirit Property and Casualty Company (Neighborhood), and Farmers Insurance Company of Washington (Farmers WA). On August 19, 2015 the CDI approved this Agreement, which amended and superseded the Tax Sharing Agreement effective September 30, 2008 between Fire, Civic, Exact, Neighborhood, and Farmers WA.

The Exchange is the party primarily responsible for filing and making all tax payments on behalf of the parties to the Tax Sharing Agreement. Allocation of taxes is based upon separate return calculations, with intercompany tax balances payable or receivable being settled in amounts equal to the amounts which would be due to or from federal taxing authorities as if separate returns were filed. Intercompany balances are settled monthly, and the final settlement is made within 30 days after the filing date of the consolidated return. The Exchange's portion of the federal income taxes paid or (recovered) under the Tax Sharing Agreement for 2014, 2015, 2016, and 2017 was (\$32,827,766), \$33,771,335, (\$36,153,028), and \$6,859,344, respectively.

Agreements for Adjustment Services: The Farmers Insurance Exchange (FIE) entered into separate Agreements for Adjustment Services (Agreements) with the Exchange and the Truck Insurance Exchange to utilize the services of the employees of FIE in the handling of their claims. The method by which FIE is compensated for the use of its employees is provided for in the Agreements dated August 25, 1964, which were amended and restated September 1968 and November 1976.

#### Agreements with Non-Affiliates

Service Agreement: Effective November 6, 2000, a Managed Care Program Services Agreement was entered into between Zurich Services Corporation (ZSC) and the Exchange, FIE, Truck, and Mid-Century Insurance Company. Under this Agreement, ZSC makes available a provider network and managed care services to the named insured of this Agreement.

Investment Management Agreement: FGI, acting on behalf of the Exchanges (Farmers Insurance Exchange, Fire Insurance Exchange, Truck Insurance Exchange, and the subsidiaries of these Exchanges), entered into an Investment Management Agreement with the following third-party advisors to act as the investment manager:

- Deutsche Investment Management Americas, Inc: FGI entered into an Investment Management Agreement dated July 1, 1998 with its affiliate, Scudder Kemper Investments Inc. (Scudder). There have been multiple amendments since then, mostly related to Schedule III, of which the latest is dated April 12, 2011. In 2002, Scudder was acquired and replaced by Deutsche Asset Management (DeAM), and the name changed to Deutsche Investment Management Americas, Inc. (now called DWS Investment Management Americas, Inc. since March 2018) (DWS). DWS, a non-affiliate, manages the fixed income and equity asset portfolios. Fees are based on a sliding scale percentage on the value of the portfolio being managed.
- Clarion Partners, LLC.: FGI entered into an Investment Management Agreement dated October 14, 2014 and amended July 17, 2017 with Clarion Partners, LLC, a non-affiliate, to manage the investment of certain real estate assets.
- Medley SMA Advisors, LLC.: FGI entered into an Investment Management Agreement dated December 14, 2016 with Medley SMA Advisors, LLC, a nonaffiliate, to manage the senior loan securities portfolio.
- Prudential Private Investors, L.P.: FGI entered into an Investment Management Agreement dated January 30, 2013, and amended June 9, 2017 with Prudential Private Investors, L.P., a non-affiliate, to manage the private placement securities portfolio.
- Wells Capital Management, Inc.: FGI entered into an Investment Management Agreement, dated March 6, 2015, with Wells Capital Management, Inc., a non-affiliate, to manage the municipal and tax-exempt securities portfolio.

Service Level Agreement: FGI was also a party to the Service Level Agreement dated November 4, 1998 with Scudder, which was replaced in 2002 by DeAM. DeAM, a non-affiliate, provided accounting and reporting services in connection with the Farmers Exchanges and their stock subsidiaries' investment portfolios, including Securities Valuation Office reporting. DeAM was given the authority to vote the proxies of the common stock. The services under this agreement are no longer provided as of 2015.

#### Related Party Transactions

Revolving Credit Facility Framework Agreement: Effective January 25, 2017, the Farmers Companies, all of whom are affiliate insurers within the Farmers Insurance Holding Company system, became signatories to a Revolving Credit Facility Framework Agreement for the purposes of eliminating the need to maintain large cash balances, or unnecessarily liquidating investments during the monthly reinsurance cash settlement process among participating affiliates.

The revolving credit framework allows participating affiliates to make short-term loans to each other to cover debt arising from the monthly reinsurance settlement process. The loans, executed on an as-needed basis, mature in ninety (90) days, and cannot exceed in the cumulative aggregate three percent (3%) of a borrower's or lenders admitted assets. Loans may be collateralized with a pledge of securities at lender's option, and in any event, must be collateralized if the loan crosses from one calendar year into the next calendar year, such that the loan is secured and perfected as of December 31 of the year the loan was made.

Parties to the agreement will renegotiate the terms of the agreement at least once every three (3) years. The agreement was approved by the California Department of Insurance on January 18, 2017, pursuant to California Insurance Code Section 1215.5(b)(1)(A), as well as by the regulators of the domiciliary states of the Exchange's affiliates outside of California. The parties to the agreement are:

21st Century Advantage Insurance Company 21st Century Casualty Company 21st Century Indemnity Insurance Company 21st Century National Insurance Company 21st Century Pacific Insurance Company 21st Century Preferred Insurance Company 21st Century Preferred Insurance Company 21st Century Security Insurance Company Bristol West Casualty Insurance Company Bristol West Preferred Insurance Company Coast National Insurance Company Farmers Insurance Company, Inc. Farmers Insurance of Columbus, Inc. Farmers Insurance Company of Oregon Farmers Insurance Exchange

21st Century Assurance Company
21st Century Centennial Insurance Company
21st Century Insurance Company
21st Century North America Insurance Company
21st Century Pinnacle Insurance Company
21st Century Premier Insurance Company
American Pacific Insurance Company
Bristol West Insurance Company
Civic Property and Casualty Company
Exact Property and Casualty Company
Farmers Insurance Company of Arizona
Farmers Insurance Company of Idaho
Farmers Insurance Company of Washington
Farmers Insurance Hawaii, Inc.

Farmers New Century Insurance Company
Farmers Texas County Mutual
Foremost Insurance Company Grand Rapids, Michigan
Foremost Property & Casualty Insurance Company
Fire Insurance Exchange
Mid-Century Insurance Company
Neighborhood Spirit Property and Casualty Company
Texas Farmers Insurance Company

Farmers Specialty Insurance Company
Foremost County Mutual Insurance Company
Foremost Lloyds of Texas
Foremost Signature Insurance Company
Illinois Farmers Insurance Company
Mid-Century Insurance Company of Texas
Security National Insurance Company
Truck Insurance Exchange

#### TERRITORY AND PLAN OF OPERATION

The Exchange is licensed to transact insurance business the following 31 states:

Alabama	Illinois	Nebraska	Oregon
Arizona	Indiana	Nevada	South Dakota
Arkansas	Iowa	New Hampshire	Texas
California	Kansas	New Jersey	Utah
Colorado	Michigan	New Mexico	Washington
Florida	Minnesota	North Dakota	Wisconsin
Georgia	Missouri	Ohio	Wyoming
Idaho	Montana	Oklahoma	,

In 2017, the Exchange wrote \$1.4 billion of direct premiums. Of the direct premiums written, \$941.4 million (65.1%) was written in California, \$96.7 million (6.7%) was written in Minnesota, \$84.9 million (5.9%) was written in Texas, \$73.9 million (5.1%) was written in Colorado, and \$249.5 million (17.2%) was written in the remaining states.

The homeowner's multiple perils (66.1%) and the commercial multiple perils (16.0%) lines account for 82.1% of the direct writings of the Exchange. The Exchange is also a 7.5% participant in the Intercompany Reinsurance and Pooling Agreement (Pooling Agreement). Farmers Insurance Exchange (FIE) and its pooled subsidiaries and affiliates write most of the property and casualty lines of business, with a heavy emphasis on personal lines. The principal lines assumed by the Exchange from FIE (the lead insurer in the Pooling Agreement) were homeowner's multiple perils, private passenger automobile liability, commercial multiple perils, and automobile physical damage.

Business is produced by an agency force of more than 48,000 agents (including nearly 13,800 exclusive agents), and is supported by 15 territory offices, 5 service operation segments, and 11,000 claims employees.

On March 1, 2018, the Exchange entered into an Insurance Program Agreement (Agreement) with Rasier, LLC (Uber), to provide commercial automobile insurance protection for Uber and their independent contractor drivers, while engaging in official company ridesharing activities in the states of Georgia and Pennsylvania. Insurance coverage provided by the Exchange includes commercial automobile liability, commercial automobile physical damage and related coverages for Uber, its affiliates, and independent contractors, utilizing digital networks operated by Uber.

Concurrent with this Agreement, also effective March 1, 2018, the Exchange entered into a quota share agreement with Aleka Insurance, Inc. (Aleka), to cede 30% of the underwritten policies issued to Uber.

## LOSS EXPERIENCE

The following schedule reflects the net underwriting and net investment results along with the net income and losses as reported by the Exchange in its financial statements for the years under examination and through December 31, 2018:

	Net Premiums	Ne	Net Underwriting Net Investment		Net		
Year	Written	G	ains/(Losses)	Ga	ains/(Losses)	Inco	ome/(Losses)
2014	\$ 1,054,672,258	\$	(18,171,185)	\$	5,887,567	\$	6,767,444
2015	1,119,802,093		(31,166,734)		22,554,515		12,460,333
2016	1,107,137,755		(56,297,827)		4,021,118		(14,349,481)
2017	1,063,855,468		(31,810,986)		3,333,286		(9,755,711)
Sub-totals	\$ 4,345,467,574	\$	(137,446,732)	\$	35,796,486	\$	(4,877,416)
2018	1,037,815,335		(15,699,169)		32,969,002		29,796,715
Totals	\$ 5,383,282,909	\$	(153,145,901)	\$	68,765,488	\$	24,919,299

The Exchange reported net underwriting losses in all years under examination and through December 31, 2018. In aggregate, the Exchange reported \$153.1 million of net underwriting losses for the five years from 2014 through 2018. Also, as noted, the Exchange reported net losses in two of the last five years.

Underwriting performance deteriorated during the intervening years subsequent to the prior examination in 2013 due to several factors, mainly because of the heightened and susceptibility to the industry-wide catastrophe losses that significantly impacted the Exchange's property lines. Weather and storm-related catastrophe losses added an average of over 6.0 percentage points to the Exchange's overall combined ratios reported during the years subsequent to the prior examination.

Another factor for the poor underwriting performance experienced in recent years was principally the result of higher severity and frequency in non-catastrophe related activities that impacted the industry as a whole, driven primarily by loss trends in personal lines automobile, which management believes is due to higher vehicle miles traveled, distracted drivers, and an improved economy (newer cars on the road). Lower gas prices and more miles driven have also contributed to higher losses paid, along with adverse loss development in the prior accident years.

Also contributing to increased underwriting losses was the strengthening of reserves on defense and cost containment costs due to relatively higher litigation and attorney costs incurred, as well as higher adjusting and other expenses incurred to indemnify and settle claims.

Lastly, increased other expenses in 2017 partially resulting from the seed money expended to support the expansion of the Farmers brand and products to states in the eastern third of the country, including Florida and South Carolina, as well as increased advertising and other operating costs during 2017.

Net underwriting losses totaled \$15.7 million in 2018 compared to an underwriting loss of \$31.8 million in 2017, representing an underwriting loss reduction of \$16.1 million

between years, primarily due to rate and underwriting actions. Net income also improved by \$39.6 million due to these actions and significant realized capital gains on its investments.

In addition to the net investment gains of \$35.8 million noted above, the Exchange has maintained its surplus as regards policyholders for the period covered by this examination primarily through unrealized capital gains of \$105.7 million. Approximately 36% of the unrealized capital gains are attributable to common stocks of affiliates.

## **REINSURANCE**

#### Intercompany Reinsurance and Pooling Agreement

The Farmers Insurance Exchange (FIE) is the lead insurer in an Intercompany Reinsurance and Pooling Agreement (Pooling Agreement), under which the Exchange and the insurers listed below pool their risks and obtain a proportional share of profits and/or losses of the pooled business. The Pooling Agreement became effective on January 1, 1999. Under the Pooling Agreement, business is allocated among the pool participants as follows:

Pool Participant	<u>Percentage</u>
Farmers Insurance Exchange (Lead Insurer)	51.75
Mid-Century Insurance Company	16.00
Truck Insurance Exchange	7.75
Fire Insurance Exchange	7.50
Farmers Insurance Company of Oregon	7.00
Farmers Insurance Company of Washington	2.00
Civic Property and Casualty Company	1.00
Exact Property and Casualty Company	1.00
Neighborhood Spirit Property and Casualty Company	1.00
Texas Farmers Insurance Company	1.00
Farmers Insurance of Columbus, Inc.	1.00
Farmers Insurance Company, Inc.	0.75
Illinois Farmers Insurance Company	0.75
Farmers New Century Insurance Company	0.75
Farmers Insurance Company of Idaho	<u>0.75</u>
Total	<u>100.00</u>

The last amendment to this long-standing Pooling Agreement was approved by the California Department of Insurance (CDI) on January 12, 1999.

#### Assumed

Other than under the Pooling Agreement, the Exchange has no assumed business.

#### Ceded - Affiliated

Treaties ceding risks to affiliated reinsurers were written with FIE and all of its subsidiaries and affiliates (including the Exchange) as the cedents. The following is a summary of the principal affiliated ceded reinsurance treaties in-force as of December 31, 2017:

Automobile Physical Damage Reinsurance Agreement (APD Agreement): A quota share reinsurance agreement, which has been amended over the years, that covers automobile physical damage, was initially entered into on April 1, 2001 between FIE, Farmers Reinsurance Company (Farmers Re), and Zurich Insurance Company (ZIC).

Under the APD Agreement, FIE, on behalf of itself and its pooling participants (including the Exchange), cedes up to \$1 billion per year of its automobile physical damage premiums. Through December 31, 2014, the subscribing reinsurers were Farmers Re, with a 10% quota share participation, ZIC, with an 80% quota share participation and Swiss Reinsurance Company Ltd. (Swiss Re), a third-party reinsurer, assuming the remaining 10%. Effective January 1, 2015, Farmers Re reduced its quota share participation to 7.14%, ZIC decreased its participation to 64.29%, and Swiss Re increased its participation to 28.57%. The APD Agreement was not renewed in 2016 and all recoveries and prior year's business in run-off were settled in 2017.

All Lines Quota Share Reinsurance Agreement (ALQS Agreement): Effective December 31, 2002, FIE, on behalf of itself and its pooling participants (including the Exchange), began participating in an ALQS Agreement with Farmers Re and ZIC, which has been amended over the years. The ALQS Agreement covers all lines after the APD Agreement has been applied. The aggregate participation percentage was originally at 10% in 2002, and through amendments approved by the California Department of Insurance (CDI), the aggregate participation percentage and participants have varied over the years. The following are the amendments during the examination period:

- Effective December 31, 2014, the aggregate participation percentage was decreased by 6% from 20% to 14%. Farmers Re reduced its participation to 1.0% and ZIC to 9.0%. In addition to this change, Swiss Re replaced Swiss Reinsurance America Corporation with a participation percentage of 4.0%. The CDI approved this amendment on March 26, 2015.
- Effective December 31, 2015, the aggregate participation percentage was increased by 6% from 14% to 20%. Farmers Re was removed as a participant and Transatlantic Reinsurance Company (Trans Re) and Ariel Re Bermuda Limited (Ariel Re) were added as participants at 4.0% and 1.0%, respectively. In addition, ZIC and Swiss Re changed their participation to 8% and 7%, respectively. The CDI approved this amendment on May 3, 2016.
- Effective December 31, 2016, the participation percentage was increased by 4% from 20% to 24%. In addition, Hannover Rueck SE (Hannover Re) and Catlin Reinsurance Switzerland Limited (Catlin Re) were added as new participants at 2% each. The CDI approved this amendment on September 26, 2017.

- Effective December 31, 2017, the participation percentage was increased by 5% from 24% to 29%. In addition, ZIC was removed as a participant, and Farmers Re and Munich Reinsurance America, Inc., were added as 1% and 5% participants, respectively. In addition, Hannover Re and Catlin Re increased their participation to 7% and 4%, respectively. The CDI approved this amendment on March 19, 2018.
- Effective December 31, 2018, Trans Re decreased its participation percentage from 4% to 3.5%, and Catlin Re increased its participation percentage from 4% to 4.5%. The overall participation remains at 29% with all other participating reinsurers' percentages remaining the same. The CDI approval of this amendment is still pending.

#### Ceded - Non-affiliated

#### Catastrophe Reinsurance

On a catastrophe per occurrence excess of loss basis, the Exchange retains the first \$200 million of loss after satisfying a \$100 million annual aggregate deductible. Coverage is in place up to \$2.5 billion in all states. The residential book in Florida has additional coverage purchased from the Florida Hurricane Catastrophe Fund currently estimated as \$133 million, excess of an \$8 million retention.

On a catastrophe aggregate basis, the Exchange has \$700 million of coverage, split into two \$350 million limits that attach at \$1.3 billion and \$1.85 billion retentions, net of the catastrophe per occurrence excess of loss reinsurance and a per-event deductible, that is either \$1.0 million or \$5.0 million, depending on whether the event is recognized by Property Claims Service.

The following is a summary of the in-force catastrophe treaties ceding risks to non-affiliated reinsurers that were written with the Exchange and all of its subsidiaries and affiliates (excluding Farmers Reinsurance Company) as the cedents as of December 31, 2017:

Line of Business and Type of Contract	Reinsurer's Name	Company's Retention	Reinsurer's Limit
Underlying Property Catastrophe Excess of Loss	Renaissance Reinsurance Limited (20.47%)  Lloyd's Underwriters (17.13%)  Various Reinsurers (54.90%)	\$200 million per occurrence	92.50% of \$200 million excess of \$200 million, and excess of \$100 million annual aggregate deductible (AAD) retention per occurrence, subject to a maximum aggregate recovery of \$600 million during the term of the contract;  Coverage for property located in all states
Property Catastrophe Second Excess of Loss	Lloyd's Underwriters (20.49%)  Aspen Bermuda Limited (10.00%)  Various Reinsurers (59.51%)	\$400 million per occurrence	Coverage A: 90.0% of \$600 million excess of \$400 million per occurrence;  Coverage B: 90.0% of \$600 million excess of \$200 million excess of \$700 million on the underlying \$200 million excess of \$100 million excess of \$100 million retention per occurrence, subject to a maximum aggregate recovery of \$1.2 billion during the term of the contract
Property Catastrophe Third Excess of Loss	Lloyd's Underwriters (23.62%)  Everest Reinsurance Company (9.00%)  Various Reinsurers (61.38%)	\$1 billion per occurrence	Coverage A: 94.0% of \$500 million excess of \$1 billion per occurrence;  Coverage B: 94.0% of \$500 million excess of \$1.2 billion on \$600 million excess of \$400 million-layer, excess of \$700 million on the underlying \$200 million excess of \$200 million excess of \$100 retention per occurrence, subject to a maximum aggregate recovery of \$1 billion during the term of the contract
Property	Lloyd's Underwriters	\$1.5 billion per	93.75% of \$250 million

Line of Business and Type of Contract	Reinsurer's Name	Company's Retention	Reinsurer's Limit
Catastrophe Fourth Excess of Loss	(8.95%) Swiss Reinsurance America Corporation (7.50%)  Various Reinsurers (77.30%)	occurrence	excess of \$1.5 billion retention per occurrence, subject to a maximum aggregate recovery of \$500 million during the term of the contract
Property Catastrophe Fifth Excess of Loss	Lloyd's Underwriters (9.60%)  Everest Reinsurance Company (5.00%)  Various Reinsurers (31.65%)	\$1.75 billion per occurrence	Coverage A: 46.25% of \$250 million excess of \$1.75 billion per occurrence;  Coverage B: 46.25% of \$250 million excess of \$1 billion on \$500 million excess of \$1 billion layer, excess of \$1.5 billion layer, excess of \$1billion on \$500 million excess of \$1billion layer, excess of \$1.2 billion on \$600 million excess of \$400 million layer, excess of \$700 million on the underlying \$200 million excess of \$200 million excess of \$100, subject to a maximum aggregate recovery of \$500 million during the term of the contract
Property Catastrophe Sixth Excess of Loss	Fidelis Insurance Bermuda Limited (34.33%)  Lancashire Insurance Company (U.K) Limited (18.67%)  Various Reinsurers (39.50%)	\$2 billion per occurrence	92.50% of \$150 million excess of \$2 billion retention per occurrence, subject to a maximum aggregate recovery of \$300 million during the term of the contract
Property Catastrophe Aggregate Excess of Loss	Lloyd's Underwriters (16.57%)  Everest Reinsurance Company (8.57%)  Various Reinsurers (67.36%)	\$2 billion per occurrence	92.50% of \$350 million excess of \$2.15 billion, subject to a maximum aggregate recovery of \$700 million during the term of the contract

As noted under the "Surplus Loan Note Facility" caption in this examination report, the Exchange has an additional \$500 million of capital available to cover catastrophic losses. The catastrophic losses/events include (1) weather-related losses to insured properties located in any of the contiguous 48 states and the District of Columbia or (2) wildfire and/or fires following an earthquake, but only for losses to insured properties located in California. The current attachment point for this additional facility is \$2.5 billion. The Exchange has not borrowed against the current or prior lines of credit on this facility.

For 2017 calendar year catastrophe losses, the total gross and net losses for the Farmers Insurance Group (Group) were \$3.1 billion and \$1.4 billion, respectively. Under the Intercompany Reinsurance and Pooling Agreement, the Exchange's participation is 7.50% of the pooled losses. As such, the Exchange's share of the Group's net catastrophe losses for 2017 was \$105.0 million.

#### Other Reinsurance

Other reinsurance treaties ceding risks to non-affiliated reinsurers were written with the Exchange and all of its subsidiaries and affiliates as the cedents. The following is a summary of the principal non-affiliated ceded reinsurance treaties in-force as of December 31, 2017:

Line of Business and Type of Contract	Reinsurer's Name	Company's Retention	Reinsurer's Limit
Multiple Lines Excess of Loss (Property, Commercial Liability, and Workers' Compensation)	Layer 1: Lloyd's Underwriters (60.50%) Hannover Ruck SE (12.00%) Various Reinsurers (27.50%)	Layer 1: \$7.5 million per occurrence	Layer 1:100% of \$17.5 million excess of \$7.5 million, subject to \$17.5 million in occurrence limit and terrorism sub-limit, and \$87.5 million annual treaty aggregate
	Layer 2: Lloyd's Underwriters (65.75%) Hannover Ruck SE (10.00%) Various Reinsurers (14.25%)	Layer 2: \$25 million per occurrence	Layer 2: 90% of \$25 million excess of \$25 million, subject to \$25 million in occurrence limit and terrorism sub-limit, and \$75 million annual treaty aggregate

Line of Business and Type of Contract	Reinsurer's Name	Company's Retention	Reinsurer's Limit
	Layer 3: Lloyd's Underwriters (69.50%) Hannover Ruck SE (10.00%) Various Reinsurers (10.50%)	Layer 3: \$50 million per occurrence	Layer 3: 90% of \$50 million excess of \$50 million, subject to \$50 million in occurrence limit and terrorism sub-limit, and \$100 million annual treaty aggregate
	Safety National Casualty Corporation (90.00%)	Workers' Compensation per person \$7.5 million per occurrence	Workers' Compensation Per Person: 90% of \$17.5 million excess of \$7.5 million, subject to \$35 million annual treaty aggregate
Equipment Breakdown Coverage 100% Quota Share	Factory Mutual Insurance Company (100%)	\$0	100% quota share up to \$100 million
Commercial Independent Agency Quota Share	Hannover Ruck SE (100%)	Variable quota share, net of All Lines Quota Share Treaty	Variable quota share, net of All Lines Quota Share Treaty
Cyber Liability Insurance Quota Share	Lloyd's Underwriters Syndicate No. 2623 (82.0%)	Underwriting Year 1: 35% quota share	Underwriting Year 1: 65% quota share
	Lloyd's Underwriters Syndicate No. 0623 (18.0%)	Underwriting Year 2: 40% quota share	Underwriting Year 2: 60% quota share
		Underwriting Year 3: 50% quota share	Underwriting Year 3: 50% quota share
General Liability and Liquor Liability Excess of Loss	General Reinsurance Corporation (100%)	\$500,000 per occurrence	100% of \$1.5 million excess of \$500 million retention per occurrence, subject to a maximum aggregate recovery of \$6 million during the term of the contract
Commercial Automobile Underlying Excess of Loss	Lloyd's Underwriters (86.25%) Aspen Insurance UK Limited (8.00%) Various Reinsurers (5.75%)	\$1 million per policy	100% of \$6.5 million excess of \$1 million retention per policy, subject to a maximum aggregate recovery of \$19.5 million for all events discovered during the term of the contract; and a maximum aggregate recovery of \$13

Line of Business and Type of Contract	Reinsurer's Name	Company's Retention	Reinsurer's Limit	
			million for all events discovered during the extended discovery period	

Effective July 1, 2016, FIE and certain Farmers companies (including the Exchange) entered into a quota share reinsurance agreement with Hannover Ruck SE (Hannover), a third-party reinsurer domiciled in Germany. This agreement provided for a cession of the quota share of the premiums written and the ultimate net losses sustained in all of the commercial independent agency block of business written by Farmers P&C Companies, after the all lines quota share reinsurance agreement has been applied. This agreement was terminated effective January 1, 2018 on a cut-off basis. Upon termination of the agreement, unearned premiums totaling \$70.1 million were transferred by Hannover to FIE. In addition, FIE remitted \$34.4 million of reinsurance commissions to Hannover, for acquisition expenses, due to the cancellation of this agreement.

As of December 31, 2017, reinsurance recoverables for all ceded reinsurance totaled \$5.4 billion, or 691.2% of surplus as regards policyholders. Of the reinsurance recoverables, 73.3% were from admitted affiliates, primarily resulting from the Intercompany Reinsurance and Pooling Agreement in which the FIE is the lead insurer.

#### New Reinsurance Agreements in 2018

On January 1, 2018, the Exchange and certain Farmers insurance companies entered into a two-year personal umbrella quota share and excess of loss reinsurance agreement with various third-party reinsurers, in which General Reinsurance Corporation is the lead reinsurer. The other subscribing reinsurers are Hannover, Swiss America Reinsurance Corporation, and Everest Reinsurance Bermuda Limited, each with varying participating percentages. Under this agreement, the Exchange cedes 100% of its personal umbrella exposure above \$500,000 for each and every loss, with all losses in excess of \$500,000 fully reinsured up to \$21 million. In addition, the

agreement provides for the cession of 75.0% of all losses within the first \$500,000 and below.

As noted in this examination report under the "TERRITORY AND PLAN OF OPERATION" section, the Exchange entered into an Insurance Program Agreement (Agreement) with Rasier, LLC (Uber) on March 1, 2018, to provide commercial auto insurance protection for Uber and their independent contractor drivers. Concurrent with this Agreement, also effective March 1, 2018, the Exchange entered into a quota share agreement with Aleka Insurance, Inc. (Aleka) to cede 30% of the underwritten policies issued to Uber.

#### **ACCOUNTS AND RECORDS**

California Insurance Code (CIC) Section 734 requires that every company or person from whom information is sought, and its officers, directors, employees, and agents, shall provide to the examiners appointed pursuant to this article, timely, convenient, and free access at all reasonable hours at its offices to all books, records, accounts, papers, documents, and any or all computer or other recordings relating to the property, assets, business, and affairs of the company being examined. During the course of this examination, the examiners were not provided full access to all of the information requested from the Exchange. It is recommended that the Exchange adhere to CIC Section 734 by providing full access to all books, records, accounts, papers, documents, and any or all computer or other recordings relating to the property, assets, business, and affairs of the companies being examined and implement procedures to ensure future compliance with CIC Section 734.

#### FINANCIAL STATEMENTS

The following financial statements are based on the statutory financial statements filed by the Exchange with the California Department of Insurance and present the financial condition of the Exchange for the period ending December 31, 2017. The accompanying comments on financial statements reflect any examination adjustments to the amounts reported in the annual statements and should be considered an integral part of the financial statements.

Statement of Financial Condition as of December 31, 2017

Underwriting and Investment Exhibit for the Year Ended December 31, 2017

Reconciliation of Surplus as Regards Policyholders from December 31, 2013 through December 31, 2017

# Statement of Financial Condition as of December 31, 2017

<u>Assets</u>	Ledger and Nonledger Assets	Assets Not Admitted	Net Admitted Assets	<u>Notes</u>
Bonds Common stocks Real Estate:	\$ 599,849,127 1,039,842,442	\$ 15,90	\$ 599,849,127 1,039,826,539	
Properties occupied by the Exchange Properties held for production of income	126,196 125,186,843		126,196 125,186,843	
Properties held for sale Cash, cash equivalents and short-term investments Investment income due and accrued	20,023 (188,744,364) 4,792,273		20,023 (188,744,364) 4,792,273	
Uncollected premiums and agents' balances in course of collection  Deferred premiums, agents' balances and installments	26,317,518	5,150,94	, ,	
booked but deferred and not yet due Accrued retrospective premiums Amounts recoverable from reinsurers	290,564,938 82,499 403,584,984		290,564,938 82,499 403,584,984	
Current federal and foreign income tax recoverable and interest thereon Guaranty funds receivable or on deposit	50,216,360 120,534		50,216,360 120,534	
Receivable from parent, subsidiaries and affiliates Aggregate write-ins for other than invested assets	500,234,620 16,853,667	52,41	500,234,620	
Total assets	\$ 2,869,047,660	\$ 5,219,26	<u>\$ 2,863,828,394</u>	
<u>Liabilities, Surplus and Other Funds</u> Losses and loss adjustment expenses Reinsurance payable on paid loss and loss adjustment e	xpenses		\$ 681,240,563 738,639,342	(1)
Other expenses Net deferred tax liability			1,306,126 14,245,242	(2)
Unearned premiums Advance premiums Ceded reinsurance premiums payable			413,798,914 10,686,137 290,590,266	
Funds held by Exchange under reinsurance treaties Provision for reinsurance Payable for securities lending			75,913 1,477,041 426,629	
Aggregate write-ins for liabilities			<u>(75,837,501)</u>	
Total liabilities			2,076,648,672	
Surplus notes Unassigned funds (surplus) Surplus as regards policyholders		\$160,622, <u>626,557,6</u>		
Total liabilities, surplus and other funds			\$2,863,828,394	

# <u>Underwriting and Investment Exhibit</u> for the Year Ended December 31, 2017

#### Statement of Income

<u>Underwriting Income</u>			
Premiums earned			\$1,089,069,560
Deductions:			
Losses incurred Loss adjustment expenses incurred Other underwriting expenses incurred Aggregate write-ins for underwriting deductions	\$	650,995,499 111,026,283 359,004,192 (145,429)	
Total underwriting deductions			1,120,880,545
Net underwriting loss			(31,810,985)
Investment Income			
Net investment income earned Net realized capital gains	\$	3,956,418 (623,132)	
Net investment gain			3,333,286
Other Income			
Net loss from agents' or premium balances charged off Finance and service charges not included in premiums Aggregate write-ins for miscellaneous income	\$	(6,506,997) 15,658,233 352,272	
Total other income			9,503,508
Net income before dividends to policyholders and before federal income and foreign income taxes Dividends to policyholders Net income after dividends to policyholders but before federal income and foreign income taxes Federal income taxes incurred			(18,974,191) 50,434 (19,024,625) (9,268,915)
Net loss			\$ (9,755,710)
Capital and Surplus Acc	count		
Surplus as regards policyholders, December 31, 2016			\$ 777,223,438
Net loss Change in net unrealized capital gains less capital gains tax Change in net deferred income tax Change in nonadmitted assets Change in provision for reinsurance Aggregate write-ins for gains and losses in surplus	\$	(9,755,710) 43,317,707 (22,846,438) (750,723) (1,454,878) 1,446,326	
Change in surplus as regards policyholders for the year			9,956,284
Surplus as regards policyholders, December 31, 2017			<u>\$787,179,722</u>

# Reconciliation of Surplus as Regards Policyholders from December 31, 2013 through December 31, 2017

Surplus as regards policyholders, December 31, 2013 per Examination

\$ 721,254,189

	Gain in Surplus	 oss in Irplus	
Net loss Change in net unrealized capital gains less capital	\$	\$ 4,877,415	
gains tax Change in net deferred income tax Change in nonadmitted assets Change in provision for reinsurance Change in surplus notes	105,736,454 3,377,669 2,299,713 1,000,000	39,191,659	
Cumulative effect of changes in accounting principles Aggregate write-ins for gains and losses in surplus		 606,586 1,812,643	
Total gains and losses	<u>\$ 112,413,836</u>	\$ 46,488,303	
Net increase in surplus as regards policyholders			65,925,533
Surplus as regards policyholders, December 31, 2017, per Examination			<u>\$ 787,179,722</u>

#### COMMENTS ON FINANCIAL STATEMENT ITEMS

### (1) Losses and Loss Adjustment Expenses

Since the business of the Exchange was pooled, it was necessary to review the losses and loss adjustment expenses on a group-wide basis. Based on an analysis by a Casualty Actuary for the California Department of Insurance, the Exchange's loss and loss adjustment expense reserves as of December 31, 2017 were found to be reasonably stated and have been accepted for purposes of this examination.

#### (2) Net Deferred Tax Liability

The Tax Cuts and Jobs Act (H.R.1) was enacted into law on December 22, 2017. The Exchange re-valued the deferred tax assets and liabilities from a 35% corporate tax rate to the enacted 21% corporate tax rate at December 31, 2017. The re-valuation resulted in an increase in admitted deferred tax assets amounting to \$9.5 million and is reflected as a direct charge to surplus in the appropriate categories in the accompanying financial statements.

#### SUBSEQUENT EVENTS

#### Contribution of 21st Century Subsidiaries to Mid-Century Insurance Company

On April 1, 2018, the Exchange, Farmers Insurance Exchange, and Truck Insurance Exchange contributed 100% of their ownership interest in the 21st Century subsidiaries to their subsidiary, Mid-Century Insurance Company. This non-cash transaction was accounted for as a reorganization and change in ownership interest in all of the 21st Century subsidiaries.

The restructuring transaction qualified for an exemption to the Form A requirements under California Insurance Code Section 1215.2(g), and the exemption was granted by

the California Department of Insurance on February 27, 2018. Following is a summary of the transfer/cost of the acquired equity for each of the acquired entities:

Acquired Entity		Transfer/Cost of Acquired Equity		
21st Century North America Insurance Company and its subsidiaries	\$	364,934,606		
21st Century Assurance Company		49,764,837		
21st Century Pacific Insurance Company		33,846,757		
21st Centennial Insurance Company and its subsidiaries		303,797,480		
Farmers Insurance of Hawaii, Inc. and its subsidiaries		61,674,560		
21st Century Insurance Group and its subsidiaries		771,815,822		
Totals		1,585,834,062		

#### Catastrophe Losses in 2018

# Camp and Woolsey Fires

In November 2018, Camp and Woolsey fires had a major impact on Farmers Insurance Group (Group). The Camp Fire was the deadliest and most destructive fire in California history. The gross loss for the Group from the Camp and Woolsey fires was \$2.1 billion, and a net loss of \$324.8 million was recorded as of December 31, 2018. Under the Intercompany Reinsurance and Pooling Agreement, the Exchange's participation is 7.50% of the pooled losses. As such, the Exchange's share of the net loss was \$24.4 million.

#### All Catastrophe Losses

The gross and net losses for all catastrophes in the 2018 calendar year (including the Camp and Woolsey fires) were \$3.3 billion and \$1.3 billion, respectively. Under the Intercompany Reinsurance and Pooling Agreement, the Exchange's participation is 7.50% of the pooled losses. As such, the Exchange's share of the Group's gross and net catastrophe losses was \$248.9 million and \$99.3 million, respectively.

#### SUMMARY OF COMMENTS AND RECOMMENDATIONS

#### <u>Current Report of Examination</u>

Accounts and Records (Page 34): It is recommended that the Exchange adhere to California Insurance Code (CIC) Section 734 by providing full access to all books, records, accounts, papers, documents, and any or all computer or other recordings relating to the property, assets, business, and affairs of the companies being examined and implement procedures to ensure future compliance with CIC Section 734.

#### Previous Report of Examination

Corporate Records (Page 22): It was recommended that the Exchange implement procedures to ensure future compliance with CIC Section 735. The Exchange has complied with this recommendation.

Accounts and Records (Page 34): It was recommended that the Exchange continue to address the recommendations made regarding its information systems controls. The Exchange continues to address these recommendations.

## **ACKNOWLEDGMENT**

Acknowledgment is made of the assistance extended by the Exchange's officers and employees during the course of this examination.

Respectfully submitted,

<u>/S/</u>

Richard M. Stone, CFE Examiner-In-Charge Contract Insurance Examiner Department of Insurance State of California

\_/S/\_\_\_\_

Grace F. Asuncion, CFE Senior Insurance Examiner, Supervisor Department of Insurance State of California